## Marketing Communication Not for use by Retail Investors

# Investor Report

Key Fund Information						
Investment Manager	CQS (UK) LLP					
Portfolio Manager	Robert Coe					
Fund Launch Date *	11 February 2008					
Fund Size	\$77.7m					
NAV Per Share	198.85 (Class	A1 USD)				
Legal Structure	UCITS					
Domicile	Ireland					
SFDR	Article 8					
Reference Currency	USD					
Share Classes	USD, GBP, EUR, CHF					
ISIN	A1 USD	IE00B2PLHH71				
		IE000DYO6J66 IE000FJXQWQ6				
	E1 CHF	IE0001K7QFH1				
	E1 EUR	IE00B520F527				
	E1 EUR D Inc	IE00BBR6N535				
		IE00BBR6N758				
	E1 USD E2 EUR	IE00B50W0L11				
	E2 EUR E2 USD	IE00B520G822 IE00B51ZK080				
	E3 EUR	IE00B50VYD81				
UK Reporting Status	Available for s	selected share				
	classes					
Income Available	Available for selected share classes					
Dealing	2 days					
Subscriptions	T-2					
Redemptions	T-2					
Entry/Exit Charge	None					
Redemption Fee	None					
·						
Reference Share Class Deta	ils					
Share Class	A1 USD (Acc)					
Management Fee	1.00% p.a					
Performance Fee	10% over 3M	Libor				
Min Investment	\$250,000					
ISIN	IE00B2PLHH7	/1				
Bloomberg	SALFUNA ID					
Fund Characteristics <sup>1</sup>						
No. of Positions <sup>2</sup>	79					
Weighted Portfolio Yield <sup>3</sup>	4.1%					
Current Yield	1.1%					
Average Premium	71.2%					
Average Delta	32.7%					
Average Life (years)	1.73					
Weighted Av. Rating	BBB+					
Weighted Average Carbon	176					
Intensity <sup>4</sup>	176					
Average ESG Rating <sup>5</sup>	A					
Third Parties						
Administrator						
		und Administration				
	(Ireland) Limi					
	BNP Paribas Securities Service					
Depositary	Dublin Pronot					
Auditor	Dublin Branch Ernst & Young					

**Risk and Reward Profile** 

Lower Risk				Higher Ri	sk		
Lower Risk Higher Risk							
1 2	3	4	5	6	7		

The Fund is categorised as 4 for the purposes of this table due to investments in convertible bonds and use of derivatives.

# July 2024 Salar Fund

The Salar Fund has outperformed the Refinitiv Global Focus Hedged Convertible Bond Index over 3 and 5-year periods, and since inception, with significantly less volatility\*\*

Manulife (

Investment Management

### Description

Salar is a long-only convertible bond fund managed with an absolute return mentality. It is designed to generate capital growth while seeking to preserve capital through the careful selection of convertible bonds near their bond floor where the underlying equity has potential for price appreciation.

#### Key Advantages for the Investor

- · Capital preservation: Strong focus on credit quality to support downside protection
- Risk-adjusted returns: Positions sought with limited downside risk and upside potential
- Enhanced asymmetry: Selection of bonds that rapidly gain positive equity exposure in rising markets but shed it quickly as equities fall
- The Fund is classified as Article 8 under the Sustainable Finance Disclosure Regulation (SFDR)

## **Trailing Net Performance<sup>6</sup>**

Past performance does not predict future returns.

H	Refinitive Global Focus ledged Convertible Bond	
Salar Fund ***	Index (USD) **	Outperformance
4.00	2.93	1.07
2.89	(2.86)	5.75
4.52	3.49	1.03
139.28	120.14	19.14
4.78	4.32	0.47
3.16	9.29	(6.13)
4.86	9.85	(4.99)
6.28	10.52	(4.25)
	Salar Fund ***   4.00   2.89   4.52   139.28   4.78   3.16   4.86	Hedged Convertible Bond Index (USD) **   4.00 2.93   2.89 (2.86)   4.52 3.49   139.28 120.14   4.78 4.32   3.16 9.29   4.86 9.85

#### Monthly Net Performance (%)<sup>6</sup>

Past performance does not predict future returns. Returns are Class A1 USD.

	Jan	Feb	Mar	Apr	May	Jun	Jul	Aug	Sept	Oct	Nov	Dec	YTD
2024	0.25	1.45	1.33	(0.40)	(0.23)	(0.29)	0.63	-	-	-	-	-	2.76
2023	2.83	(0.10)	0.66	0.21	(0.10)	1.55	0.82	(0.68)	(0.30)	(0.76)	1.88	1.11	7.28
2022	(1.40)	(0.52)	1.03	(1.42)	(1.27)	(2.81)	2.28	1.65	(3.14)	1.28	3.38	(0.18)	(1.34)
2021	0.76	1.28	0.03	(0.04)	(0.47)	0.13	(0.79)	0.45	(0.16)	0.43	(1.45)	0.92	1.06
2020	(0.96)	(2.59)	(6.97)	4.45	2.23	1.87	1.45	3.06	0.27	0.24	4.57	2.29	9.74
2019	2.61	1.40	0.13	1.22	(1.84)	1.20	0.58	(1.10)	1.02	1.25	1.06	1.17	8.97
2018	0.97	(0.57)	(0.36)	0.97	(0.62)	(0.31)	0.41	0.40	0.58	(2.02)	0.42	(2.27)	(2.44)

Please contact CQS for full performance since inception

The value of securities may go down as well as up, depending on the performance of companies and general market conditions. \* Fund launched as an Irish PLC in 2008 and, following a corporate action in September 2022 converted onto CQS' existing UCITS plc umbrella platform. \*\* Source: Bloomberg. The Refinitiv Global Focused Hedged Convertible Bond Index (USD) is used as a broad asset class reference, as the Fund is actively managed, and not managed with reference to a benchmark. \*\*\* Source: CQS. Please note, the CQS Salar Strategy Index USD is a theoretical, non-investable share class. It is made up of a series of share classes in order to demonstrate the longest consistently available track record for the Strategy. Returns are represented by the Salar Strategy Index USD is since inception 30 November 2005 to 10 February 2008, returns are the Salar Fund A USD share class; 11 February 2008 to the present date, returns are the CQS Salar Fund (UCITS) A1 USD share class. Since 11 February 2008, the Strategy has followed the Undertakings for Collective Investment in Transferable Securities Directive (UCITS). The investment process and team have remained substantially the same for the life of the Strategy. Returns are net of fees, expenses and transaction costs. Investors should refer to each specific share class for the actual historical performance of the relevant class. This document includes historic returns and past performance is not a reliable indicator of future results.



## Fund Commentary<sup>7</sup>

July was a volatile month where a weaker than expected U.S. CPI print and weaker U.S. labour data led to hopes of quicker rates cuts in the U.S., and helped those more interest-rate sensitive stocks. The standout area of stock market strength was the U.S. small-cap Russell 2000 Index, while many other regions struggled with questions over sustainable growth and the extended AI Tech rally. Japan was lower on the month, pressured by the Yen strengthening (up +6.8% versus the US Dollar), its strongest monthly move since July 2016. In Hong Kong/China, the market continued to struggle with the spillover from the housing sector crisis, although Chinese officials provided liquidity support by cutting the reverse repo rate and lowering its benchmark prime rate.

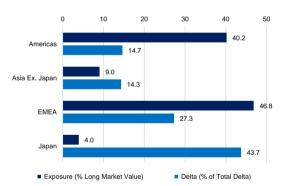
The main U.S. indices were mixed in July, with the S&P 500 up +1.1% and the Nasdaq down -0.8%, while the small-cap Russell rallied +10.1%, its largest monthly outperformance versus the Nasdaq in over 20 years. In Europe, the Eurostoxx was down -0.4%, while in Asia-ex the Hang Seng fell -2.1%, the Taiwanese TWSE fell -3.6% and Korea's KOSPI fell -1%. In Japan, stocks traded lower towards the end of the month with the Nikkei 225 down -1.2%, driven by Yen strengthening ahead of the Bank of Japan rate move on the last day of the month. Overall, the MSCI World Index was up +1.5% on the month. Away from equities, credit was tighter with 5yr XOVER -25bps to 295 and 5yr Investment Grade (IG) -6bps to 55, while the bond market was better with 5yr US Treasuries +2.3pt, the German 5yr Bund +1.3pt and the 5yr UK Gilt +1.3pt. The U.S. VIX (a popular measure of expected volatility) moved higher from low levels, driven by U.S. political uncertainty, escalating tensions in the Middle East, and the U.S. earnings season.

Salar Fund returned +0.63% in July which leaves it currently up +2.75% year-to-date (versus the Refinitiv Focus Index up +1.48% in July and up +2.07% year-to-date). Salar has outperformed the Refinitiv Focus Index in July was almost entirely down to the sharp U.S. small-cap stock rally, where Salar has much less exposure due to credit and valuation concerns. For Salar, gains came from Europe (+0.35%) and the U.S (+0.30%), while Asia-ex and Japan were both approximately flat. One name contributed +10bps to performance in July (Bureau Veritas) and one detracted -13bps (Bosideng). Year-to-date, all four regions have positively contributed to overall performance. It was a fairly quiet month trading wise, but we did add slowly to names in Asia including Alibaba and Ping-An, and made some buy prints into big downward moves post-earnings in STMicroelectronics and Ford. In Europe, we added to Schneider 31 and MTU Aerospace on weakness. CB primary issuance and overall liquidity in the convertible market remained very healthy in July. Despite earnings season, we got \$8.6bn of global convertible issuance, dominated by Asian issuers. Names coming to the market in July included a huge \$3.5bn benchmark deal from from Ping-An, a \$430mm issue from Telix Pharma, and a \$600mm from Wiwynn (all Asia). In the U.S., we got another \$1bn deal from Welltower as well as some other smaller deals. In Europe, we got new CBs from TUI AG and Ocado, both alongside a buyback of their existing CBs, and in Japan a new \$620mm CB from past issuer SBI Holdings.

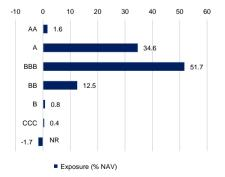
In the days following the end of July, we have seen a sharp risk-off move from many markets, including a complete reversal of the Russell 2000's recent monthly gain. In Japan, markets have lurched lower, which looks like a highly oversold technical move, and in Europe there has also been weakness. Tensions in the Middle East remain elevated and of global concern, with the situation changing daily. Salar remains defensively positioned with approximately 85% of its long-market-value rated IG+ and its distance to bond floor around two-thirds lower than the broader CB market. We are using this weakness and the high convexity in the Fund to opportunistically add to names slowly in the portfolio and find new attractive names after this pullback.

# **Portfolio Analysis**

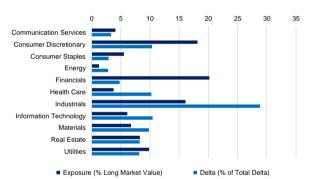
## **Regional Exposure**



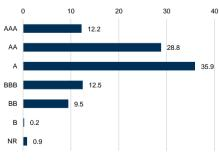
## Credit Rating (Proxy)<sup>8</sup>



#### Sector Exposure



#### ESG Rating Breakdown<sup>5,9</sup>



### Long Market Value (%)

There is no guarantee that the Fund will invest in this way at all or do so in the same manner as set forth in this factsheet. Figures may not sum to 100 due to rounding. The value of securities may go down as well us up, depending on the performance of companies and general market con ditions. The value at which securities in certain companies can be liquidated may differ, sometimes significantly, from the interim valuations. Investment in securities of certain companies may be less liquid, more volatile and subject to greater risks than securities of other companies. Investment in emerging markets may increase the volatility of the Fund's Net Asset Value, and accordingly, an investment in the Fund's Shares may be worth more or less on redemption than their origi nal purchase value. As the Fund may invest in derivatives, such as swaps, it may lose more than the amount invested in such derivatives. Investors in shares deno minated in a currency other than the base currency of the Fund may be affected by changes in currency movements. For full details of the relevant risks reference should be made to the risk factors sections of the Prospectus and Supplement.

#### IMPORTANT INFORMATION:

#### Sources: CQS as at 31 July 2024.

The CQS Salar Fund is an Article 8 Fund under the EU Sustainable Finance Disclosures Regulation ('SFDR'). This page does not represent the formal limits and/or restrictions set out in the Fund's investment policy.

The value of securities may go down as well as up, depending on the performance of companies and general market conditions. The value at which securities in certain companies can be liquidated may differ, sometimes significantly, from the interim valuations. Investment in securities of certain companies may be less liquid, more volatile and subject to greater risks than securities of other companies. Investment in emerging markets may increase the volatility of the Fund's Net Asset Value, and accordingly, an investment in the Fund's Shares may be worth more or less on redemption than their original purchase value. As the Fund may invest in derivatives, such as swaps, it may lose more than the amount invested in such derivatives. Investors in shares denominated in a currency of the Fund may be affected by changes in currency movements. For full details of the relevant risks reference should be made to the risk factors sections of the Prospectus and Supplement.

The Fund was incorporated in Ireland on 27 November 2007 as an investment company with variable capital with limited liability under registration number 449784. The Fund is authorised by the Central Bank as a UCITS pursuant to the UCITS Regulations.

Overall Fund data source: CQS and BNP Paribas Fund Administration Services (Ireland) Limited as at the last business day of the month indicated at the top of page 1.

<sup>1</sup>Excludes investments in Futures and Interest Rate Swaps.

<sup>2</sup>Excludes positions with zero market value.

<sup>3</sup>Total Portfolio Yield to Maturity is the total unannualised unrealised yield the Fund will achieve when the positions are held to maturity and is calculated as: Yield to Maturity x Time to Maturity x %NAV. Distressed positions are excluded. Positions with YTM >20%, will be capped at 20%.

<sup>4</sup>Weighted Average Carbon Intensity ("WACI") is estimated using scope 1 & 2 available disclosures or proxy estimates based on comparative data from MSCI. For proxy estimates, we apply a waterfall approach which requires a minimum of 10 issuers within the proxy estimate group. If there are not 10 issuers in the proxy estimate group, it changes to a broader category group to increase the number of comparable issuers and continues moving to a broader group until a minimum group size of 10 issuers are obtained or 'sector' level is reached. The order is sub-industry first, then industry, then industry group, then finally sector. Where MSCI data is stale or the proxy estimate is not an appropriate reflection of the issuer, we may implement a carbon emission override to report an issuer's most recent publicly available carbon data or use a more appropriate comparator (using MSCI data) as a proxy estimate. Please note that the WACI score does not include hedges for efficient portfolio management purposes.

<sup>5</sup>ESG ratings are attributed to issuers using either third party or internal ESG ratings assessed by CQS. The ratings range from AAA-CCC and are based on factors such as climate change, toxic emissions and waste, labour management, health and safety, privacy and data security, corporate governance and behaviour, and remuneration. A waterfall approach is used when assessing the ESG rating portfolio distribution and average rating of the portfolio, whereby (i) if a third party ESG rating is available that rating is used, failing which (ii) CQS' rating will be used. ESG ratings may reflect the subjective opinions of CQS or the relevant third party and may be based on qualitative as well as quantitative data. ESG ratings may be based on unverified third party sources or unaudited financial and non-financial data. ESG ratings are not an opinion of the creditworthiness of any issuer. ESG Rating Analysis: MSCI ESG Research LLC. Please see MSCI Disclaimer at the end of this report.

<sup>6</sup>Returns are represented by the Salar Strategy Index USD: since inception 30 November 2005 to 10 February 2008, returns are the Salar Fund A USD share class; 11 February 2008 to the present date, returns are the CQS Fund (UCITS) A1 USD share class. Since 11 February 2008, the Strategy has followed the Undertakings for Collective Investment in Transferable Securities Directive (UCITS). The investment process and team have remained substantially the same for the life of the Strategy. Returns are net of fees, expenses and transaction costs. Investors should refer to each specific share class for the actual historical performance of the relevant class. The value of investments can go down as well as up.

<sup>7</sup>The Fund may have since exited some or all of the positions detailed in this commentary. Includes data sourced from Bloomberg.

<sup>8</sup>Credit Rating: Positions, including Cash, are weighted according to market value and internal credit ratings are used where externally sourced credit ratings are not available. Cash is rated according to the rating of the custodian bank.

#### <sup>9</sup>ESG ratings may not sum to 100% due to rounding.

Investors should take into account all characteristics and objectives of the fund as set out in full in the fund's supplement and/or prospectus. Further information on the investment manager's ESG processes and commitments, including its Responsible Investment Policy, can be found on www.cqs.com.

Manulife | CQS Investment Management is a trading name of CQS (UK) LLP which is authorised and regulated by the Financial Conduct Authority. This document has been issued by CQS (UK) LLP and/or CQS (US), LLC which is a registered investment adviser with the US securities and Exchange Commission, The term "CQS" or "Manulife | CQS Investment Management" as used herein may include one or more of CQS (UK) LLP, CQS (US), LLC or any other affiliated entity. The information is intended solely for sophisticated investors who are (a) professional investors as defined in Article 4 of the European Directive 2011/61/EU or (b) accredited investors (within the meaning given to such term in Regulation D under the U.S. Securities Act of 1933, as amended) and qualified purchasers (within the meaning given to such term in Section 2(a)(51) of the U.S. Investment Company Act 1940, as amended). This document is not intended for distribution to, or use by, the public or any person or entity in any jurisdiction where such use is prohibited by law or regulation.Manulife | CQS Investment Management (ii) legal, regulatory, tax, accounting or other advice; (iii) an offer, recommendation or solicitation to buy or sell shares or interests in any fund or investment vehicle managed or advised by CQS (a "CQS Fund") or any other security, commodity, financial instrument, or derivative; or (iv) an offer to enterinto any other transaction whatsoever (each a "Transaction"). Any decision toenter into a Transaction should be based on your own independent investigation of the Transaction and appraisal of the risks, benefits and appropriateness of such Transaction in light of your circumstances. Any decision to enter into any Transaction should be based on the terms described in the relevant document as appropriate (logether, the "Offering Documents"). Any Transaction will be subject to the terms set out in the Offering Documents and/or any other relevant document as appropriate (logether, the "Offering Documents"). Any Transaction will be subject to

# Salar Fund - Monthly Factsheet - July 2024

Nothing contained herein shall give rise to a partnership, joint venture or any fiduciary or equitable duties. The information contained herein is provided on a non-reliance basis, not warranted as to completeness or accuracy, and is subject to change without notice. Any information contained herein relating to any non-affiliated third party is the sole responsibility of such third party and has not been independently verified by CQS. The accuracy of data from third party vendors is not guaranteed. If such information is not accurate, some of the conclusions reached or statements made may be adversely affected. CQS is not liable for any decisions made or action taken by you or others based on the contents of this document and neither CQS nor any of its directors, officers, employees or representatives accept any liability whatsoever for any errors or omissions or any loss howsoever arising from the use of this document.

Information contained in this document should not be viewed as indicative of future results as past performance of any Transaction is not indicative of future results. Any investment in a CQS Fund or any of its affiliates involves a high degree of risk, including the risk of loss of the entire amount invested. The value of investments can go down as well as up. Don't invest unless you're prepared to lose all the money you invest. This is a high-risk investment and you are unlikely to be protected if something goes wrong. Future performance is subject to taxation which depends on the personal situation of each investor and which may change in the future. Investments may lead to a financial loss if no guarantee on the capital is in place. An investment in any CQS Fund will involve a number of material risks which include, without limitation, risks associated with adverse market developments, currency and exchange rate risks, risk of counterparty or issuer default, and risk of illiquidity. Any assumptions, assessments, targets (including target returns and volatility targets), statements or other such views expressed herein (collectively "Statements") regarding future events and circumstances or that are forward looking in nature constitute CQS' subjective views or beliefs and involve inherent risk and uncertainties beyond CQS' control. Any indices included in this document are for illustrative purposes only and are not representative of CQS Funds in terms of either composition or risk (including volatility and other risk related factors). Unless stated to the contrary CQS Funds are not managed to a specific index.

The information contained herein is confidential and may be legally privileged and is intended for the exclusive use of the intended recipient(s) to which the document has been provided. In accepting receipt of the information transmitted you agree that you and/or your affiliates, partners, directors, officers and employees, as applicable, will keep all information strictly confidential. Any review, retransmission, dissemination or other use of, or taking of any action in reliance upon, this information is prohibited. Any distribution or reproduction of this document is not authorized and prohibited without the express written consent of CQS, or any of its affiliates. Unless otherwise stated to the contrary herein, CQS owns all intellectual property rights in this document.

PRI Note: PRI is an investor initiative in partnership with UNEP Finance and the UN Global Compact. GMv11.

#### Information required, to the extent applicable, for Distribution of Foreign Collective Investment Schemes to Qualified Investors in Switzerland:

The offer and the marketing of shares of the Fund in Switzerland will be exclusively made to, and directed at, qualified investors (the "Qualified Investors"), as defined in Article 10(3) and (3ter) of the Swiss Collective Investment Schemes Act ("CISA") and its implementing ordinance, at the exclusion of qualified investors with an opting out pursuant to Art. 5(1) of the Swiss Federal Act on Financial Services FinSA") and without any portfolio management or advisory relationship with a financial intermediary pursuant to Article 10(3ter) CISA ("Excluded Qualified Investors"). Accordingly, the Fund has not been and will not be registered with the Swiss Financial Market Supervisory Authority ("FINMA") and no representative or paying agent have been or will be appointed in Switzerland. This material and/or any other offering or marketing materials relating to the shares of the Fund may be made available in Switzerland solely to Qualified Investors, at the exclusion of Excluded Qualified Investors. The legal documents of the Fund may be obtained free of charge from Citco Fund Services (Ireland) Limited, Custom House Plaza, Block 6, International Financial Services Centre, Dublin 1, Ireland.

#### In the European Union:

Waystone Investment Management (IE) Limited is the European investment distributor and is authorized in Ireland as an investment firm under the Markets in Financial Instruments Directive. Waystone Investment Management (IE) Limited is regulated by the Central Bank of Ireland and acts as a distributor in the European Union under reference number C1011. Waystone Investment Management (IE) Limited does not provide investment advice on an independent basis. Waystone Management Company (IE) Ltd is the Manager of the Fund and regulated by the Central Bank of Ireland as an Alternative Investor Fund Manager (AIFM) and as a Manager of Units in Collective Investment Structures (UCITS). A summary of investor rights in respect of the Fund can be found here -https://www.waystone.com/wp-content/uploads/Policy/IE/Waystone-Management-Company-(IE)-Limited/Waystone-Management-Company-(IE)-Limited-Summary-of-Investor-Rights.pdf. Waystone Management Company (IE) Limited have the right to terminate the arrangements made for marketing the Fund in certain jurisdictions and to certain investors. **MSCI Disclaimer:** 

Certain information contained herein (the "Information") is sourced from/copyright of MSCI Inc., MSCI ESG Research LLC, or their affiliates ("MSCI"), or information providers (together the "MSCI Parties") and may have been used to calculate scores, signals, or other indicators. The Information is for internal use only and may not be reproduced or disseminated in whole or part without prior written permission. The Information may not be used for, nor does it constitute, an offer to buy or sell, or a promotion or recommendation of, any security, financial instrument or product, trading strategy, or index, nor should it be taken as an indication or guarantee of any future performance. Some funds may be based on or linked to MSCI indexes, and MSCI may be compensated based on the fund's assets under management or other measures. MSCI has established an information barrier between index research and certain Information. None of the Information in and of itself can be used to determine which securities to buy or sell or when to buy or sell them. The Information is provided "as is" and the user assumes the entire risk of any use it may make or permit to be made of the Information. No MSCI Party warrants or guarantees the originality, accuracy and/or completeness of the Information and each expressly disclaims all express or implied warrantes. No MSCI Party shall have any liability for any errors or omissions in connection with any Information herein, or any liability for any direct, indirect, special, punitive, consequential or any other damages (including lost profits) even if notified of the possibility of such damages. G1237452 / 07.24

